SPEC PACK BATHROOM COLLECTION







SPEC SHEET

CLASSIC V2 CIOSE-COUPLED TOILET SUITE

PRODUCT CODE:

75C0015

FEATURES:

/Full vitreous china suite

/Boxed rim

/Soft closing polypropylene seat

/Round chrome dual flush button

/Bottom inlet RH/LH or back inlet

/145mm maximum set-out

/ WELS 4 star rated, 4.5/3L Dual flush cistern /

Watermark Certified

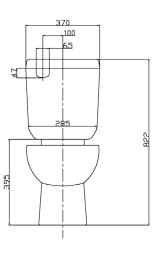
OVERALL DIMENSIONS:

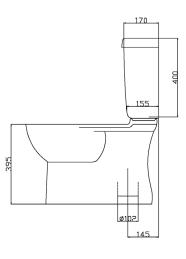
663mm W x 822mm H

WARRANTY:

Vitreous China pan and cistern: 5 years replacement only Internals: 1 year replacement only Rubber fittings: 1 year







Disclaimer: All measurement are in millimetres and are solely for reference purposes. Colours have been reproduced with as much accuracy as possible. Any changes resulting from technical advance of design or colour may be made without prior notice. Tapware, accessories and appliances are for illustration purposes only. Further information on warranties is available at www.everhard.com.au





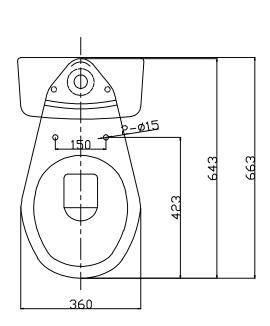
SPEC PACK BATHROOM COLLECTION

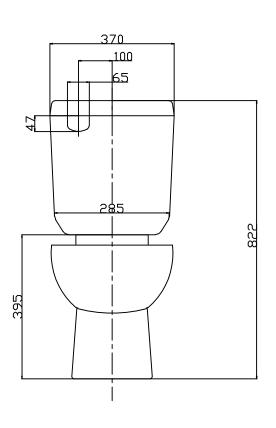


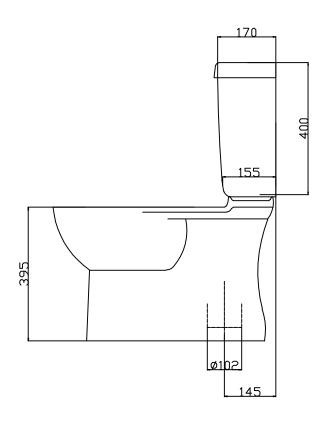




PRODUCT DRAWING









Interior Products Drainage Solutions

Environmental

Civil & Commercial